# How to Create An Online Application for Housing for First Year and Transfer Students

### Access to the portal begins June 3, 2024 at 12:00 Noon

We have provided a Step-By-Step Guide to assist residents in creating an online application for housing. This application assists the Office of Residence Life when assigning roommates. Although we are unable to guarantee 100% compatibility, students who do not have a roommate request will be matched with others who have a similar profile. To ensure accuracy, we encourage all students to complete their own preference profile.

Students who do not create an online application by 12 noon on June 13, 2024 will not be considered for housing.

When completing an online application, students will be able to request a roommate if they so desire. In addition, we ask that you please note the following:

- Students should determine who amongst them will be the "requestor".
- Both students must then log into the housing portal and create their own online housing application.
- Once both students have created their online housing application, the "requestor" will make the initial roommate request
- Once the request has been received by the other student, they will need to log back into the portal and "accept" the roommate request.
- Since roommate requests must be mutual (one student requests, the other student accepts), if a request is not accepted, the students will not be placed together.

Students who do not have a specific roommate request will be automatically assigned a roommate.

If you have not received the Welcome Letter (sent via email) to all new incoming students please email <u>reslife@ramapo.edu</u> before creating the online housing application. These students, must wait until they have received a Fall 2024 Housing Update email before logging into the housing portal to create their online application.



\Xi Home Student Login

#### Home

Please click on the "Student Login" tab above.

A short, scenic walk from all classes and dining halls, Ramapo College residences are situated along the campus perimeter where beautiful walking trails and woods surround the 300-acre campus. The College has taken great care in the design and placement of the residences: many have beautiful views of the Ramapo Mountains.

Students can select from a range of comfortable and convenient housing at Ramapo. There are traditional suite arrangements, garden-style apartments, and a townhouse complex.

Once assigned, campus housing is guaranteed for all four years as long as the student does not withdraw from housing or remains in good academic and social standing, and all outstanding charges are paid. First year students are assigned to the halls reserved especially for them. Students can reserve housing after their first year, according to a system based on the number of credits earned.



- Please click on the Student Login link on the menu bar at the top of the screen.
- This will direct you to the Ramapo Single Sign On screen where you will need to authenticate your Ramapo user name and password.

After you have successfully logged into the housing portal, you will see the screen below:



Home Housing Application Update Emergency Contact Information

### Home

Name: Derek Doe Student ID: \*\*\*\* Email: \*\*\*\* Classification: New Applicant

#### Hi Derek Doe!

A short, scenic walk from all classes and dining halls, Ramapo College residences are situated along the campus perimeter where beautiful walking trails and woods surround the 300-acre campus. The College has taken great care in the design and placement of the residences: many have beautiful views of the Ramapo Mountains.

Log Out

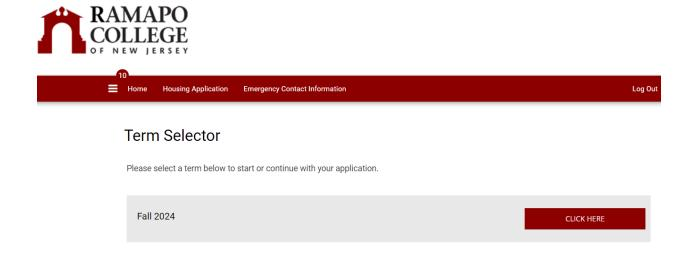
Students can select from a range of comfortable and convenient housing at Ramapo. There are traditional suite arrangements, garden-style apartments, and a townhouse complex.

Once assigned, campus housing is guaranteed for all four years as long as the student does not withdraw from housing or remains in good academic and social standing, and all outstanding charges are paid. First year students are assigned to the halls reserved especially for them. Students can reserve housing after their first year, according to a system based on the number of credits earned.



• Please click on the Housing Application link on the menu bar at the top of the screen.

# **Term Selector**



• Please click on the box that says "Apply"

### **Personal Details**

#### RAMAPO **)LLEGE** Home Housing Application Update Emergency Contact Information Log Out Meal Plan Application Personal Personal Roommate Roommate Residence Details Preferences Request (New Group Check Agreement Selection (New Status Students) Students) Personal Details Name: Derek Doe, .Doe Middle Name: Preferred Name: Derek Doe Gender: Male Date of Birth: 1/31/2004 Screen Name: Derek Doe Home Address Street Address: Street Address 2: City: State/Province: Zip/Post Code: Country: (Please Select Country) Phone Number: Cell Phone Number: Email Address: **Emergency Contact Address** Emergency Contact Name:

Your personal details such as your home address, gender, date of birth, etc. will automatically be listed. Please review this information for accuracy. Contact the Registrar's Office at registrar@ramapo.edu if you find that the information listed is incorrect.

- Please provide "Emergency Contact" and "Missing Persons Contact" information.
- Please click the "Save & Continue" button and proceed to the next step.

# Personal Preference Profile



	o = = Housing Application Update Emergency Contact Information	Log Out
oe		
	Personal Personal Roommate Roommate Residence Meal Plan Details Preferences Request (New Group Check Agreement Selection (New Students) Students)	Application Status
	<b>⊘</b> _ <b>0</b>	
	Personal Preferences	
	This is your Standard Profile. Use this page to setup your profile types which will be used for matching with a potential roommat	e.
	Cleanliness How neat are you?: Medium Low	
	Overnight Guests How often do you have overnight guests?:	
	Medium Low ~	
	Sharing personal belongings How do you feel about sharing your personal belongings? (i.e. food, clothes, tv, etc.): Medium Low	
	Significant Other	
	How comfortable are you with a significant other spending time in the room?: Medium Low ~	

- You will be required to answer each question as best as possible.
- TO ENSURE ACCURACY, WE ENCOURAGE <u>YOU</u> TO COMPLETE YOUR OWN PREFERENCE PROFILE.
- Please click the "Save & Continue" button and proceed to the next step.

### **Request Your Roommate**

This section is optional. If you are not requesting a roommate, click the "Save & Continue" button to proceed to the Meal Plan Selection.

RAMAPO COLLEGE OF NEW JERSEY						
🗮 Home Housing App	olication Update E	mergency Contact Inform	nation			Log
Personal Details	Personal Preferences	Roommate Request (New Students)	Sul Appli	Jence ement	Meal Plan Selection (New Students)	Application Status
<b>⊘</b> Roommate	⊘ Request (I	O New Studen	its)			
	mate Requ					
						mmates by Detail mmates by Profile

### ALL ROOMMATE REQUESTS MUST BE MUTUAL

One of you must make the initial request (requestor), while the other must then accept the request for it to be considered mutual. IMPORTANT: in order to search and find your potential roommate, they MUST have already started the online housing application.

- In order to find your requested roommate, click on the "Search for Roommates by Details" button. Then enter their information in this section.
- If you would like to search for others who are looking for a roommate, please click on the "Search for Roommates by Profile" OR if you would like the portal to suggest roommates click on the "Suggest Roommates" button. For either of these options selected, you will have the ability to request them, send them a message and/or view their profile.
- If you choose not to request a roommate, please continue onto the next step by clicking the "Save & Continue" button.

# **Roommate Search By Details**

6	plication Update E	mergency Contact Inform	nation			
Personal Details	Personal Preferences	Roommate Request (New Students)	Submit Application	Residence Agreement	Meal Plan Selection (New Students)	Applica Statu
0	0	$\circ$				
Roommate	Search By	Details				
First Name:						
First Name: Mike						
Mike						
Mike Last Name:						
Mike Last Name: .Duke						
Mike Last Name: .Duke Screen Name: <empty></empty>	s that cannot be add	ded or				

During this section you will find your requested roommate.

- Please keep in mind, that there may be student(s) listed who requested you to be their roommate; however you will only be permitted to request or accept ONE other person.
- You must accept the roommate who you wish to live with in order to be placed together. ALL ROOMMATE REQUESTS MUST BE MUTUALLY ACCEPTED.
- Please take your time and select carefully as you will not be able to change your request once you have accepted or declined a potential roommate.
- Once you have entered their information, click the "Search" button. Keep in mind in order to find someone; they MUST have started their housing application.



Home Housing Ap	plication Update E	mergency Contact Informa	tion			Log
Personal Details	Personal Preferences	Roommate Request (New Students)	Submit Applicatior	ł	Meal Plan Selection (New Students)	Application Status
0	0	0				
Doommata	Sooroh By	Dataila				
Roommate	Search by	Details				
First Name:						
Mike						
Mike Last Name:						
Last Name:						
Last Name: .Duke						
Last Name: .Duke Screen Name: <empty></empty>	s that cannot be add	ded or				
Last Name: .Duke Screen Name:	s that cannot be add	ded or				
Last Name: .Duke Screen Name: <empty> Exclude results</empty>		ded or			Join Roommat Search for Roo Suggest Room	mmates by Profile
Last Name: .Duke Screen Name: <empty> Exclude results joined</empty>		ded or			Search for Roo Suggest Room	mmates by Profil
Last Name: .Duke Screen Name: <empty> Exclude results joined MANAGE REQUEST(S</empty>	5) SEARCH	ded or		75% Match	Search for Roo Suggest Room REQUEST	mmates by Profile mates

- Once you have found your roommate, you will send them a request by clicking on the "Request Roommate" button.
- Once the request is sent, you will be directed to create a Roommate Group Name (see screen shot below).
- Only one member of the roommate group should create the actual Roommate Group within the portal.



	_								
	≡	Home Housing Ap	plication Update E	mergency Contact Inform	nation			Log Out	
e									
		Personal Details	Personal Preferences	Roommate Request (New Students)	Submit Applicatic	ľ	Meal Plan Selection (New Students)	Application Status	
		$\odot$	$\odot$	0					
		Roommate	GroupDeta	ails					
		Roommate Group N	lame:						
		GO BACK SAVE	ROOMMATE GROUP						

• After creating your Roommate Group Name, click the "Save Roommate Group" button.

	R	AM	APO
Λ	C o F	OLI N E W	LEGE

Home Housing Application Upo	iete Emergency Contect Information			Loj
Personal Personal Details Preferences	Roommate Roommate Request (New Group Check Students)	Submit Application	Meal Plan Selection (New Students)	Application Status
0 0	0			
Roommate Reques	t (New Students)			
Your request to add Mike .Duke to	group TheCastle has been sent.			
Roommate Group: The	Castle			
VERIFY GROUP DELETE ROOMM	IATE BLOCK		Search for Roomn Search for Roomn Suggest Roomma	nates by Profi
Derek .Doe (Group Leader)				
Classification: New Applicant Gender: Male			VIEW PROFILE	
Description:				
Outgoing Requests				
Mike .Duke				
Classification: New Applicant Gender: Male			CANCEL	
Description: Expiry Date: 6/8/2022 09:01				
SAVE & CONTINUE				

- Once you have created your Roommate Group Name, you will be able to view any outgoing or incoming requests.
- <u>After the requested roommate accepts the request, the Requestor will need to log back</u> <u>into the portal to Verify the roommate group</u>. Once groups are verified; no other roommate changes can be made.
  - The group should not be verified until the requested roommate accepts.

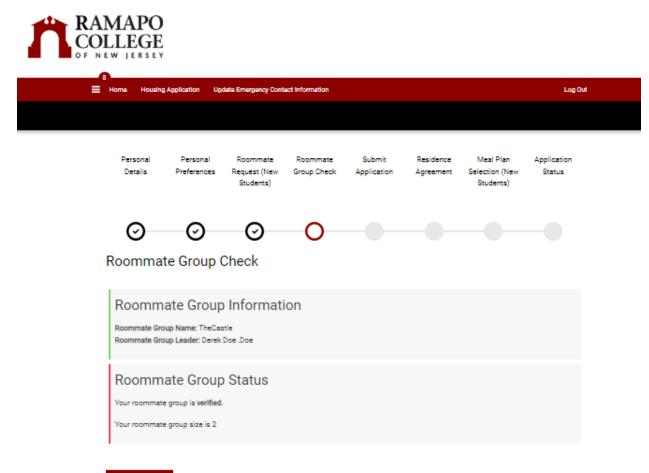
# **Roommate Group Check**



Home Housing Application Update Emergency Contact Information		Log Qu
Personal <u>Personal</u> Roommate Roommate Details <u>Preferences</u> Request (New Group Check Students)	Submit Application	Meal Plan Application election (New Status Students)
Roommate Request (New Students)		
Verified Your roommate request has been verified.		
Roommate Group: TheCastle		
Tool group is real		Search for Roommates by Details Search for Roommates by Profiles Suggest Roommates
Derek .Doe (Group Leader) Classification: New Applicant Gender: Male Description:		VIEW PROFILE
Mike .Duke Classification: New Applicant Gender: Male Description:		SEND MESSAGE

SAVE & CONTINUE

• Once roommate requests are accepted; both roommates will see a Roommate Group Check status.



SAVE & CONTINUE

# **Submit Application**

#### RAMAPO NEW JERSE Home Housing Application Update Emergency Contact Information Log Out Personal Personal Roommate Roommate Submit Residence Meal Plan Application Details Preferences Request (New Group Check Application Aareement Selection (New Status Students) Students) $\odot$ $\odot$ $\odot$ ⊘ Submit Application Please submit this application by clicking the \*Submit\* button below and continue to the next step to sign your housing agreement. SUBMIT

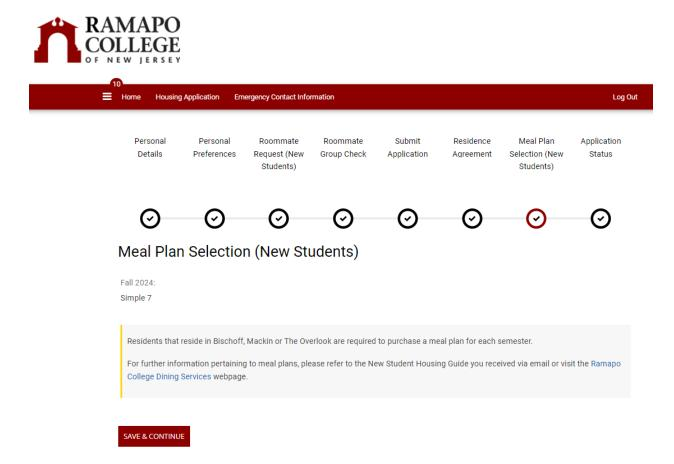
• Click the Submit button in order to complete the Residence Agreement

# **Residence Agreement**

ĥ	RAMAPO COLLEGE							
		Application Up	date Emergency Cont	act Information				Log Out
Doe								
	Personal Details	Personal Preferences	Roommate Request (New Students)	Roommate Group Check	Submit Application	Residence Agreement	Meal Plan Selection (New Students)	Application Status
	$\odot$	Ø	Ø	$\odot$	Ø	0		
	Residenc	e Agreem	ent					

• After reading and electronically signing the Residence Agreement click the Save & Continue button in order to select your meal plan.

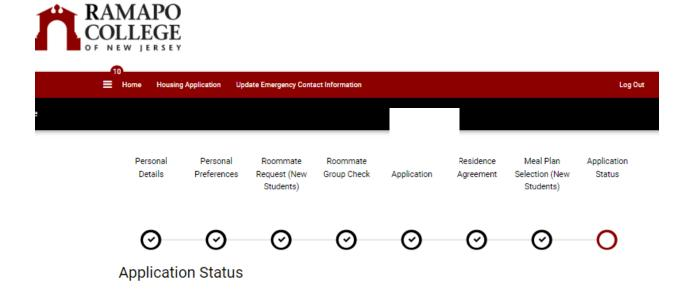
# **Meal Plan Selection**



All residents who reside in traditional residence halls, such as Overlook, Mackin and Bischoff Halls are REQUIRED to select a meal plan. Please review the Dining Services webpage for detailed descriptions of all meal plan options located <u>here</u>.

- Please select your meal plan.
- Students that do not complete the application process by selecting a meal plan will automatically be assigned the Simple 7.
- Please click the "Save & Continue" button.

# **Application Status**



CONGRATULATIONS! You have now completed the housing application process.